



Seattle



Our transitionally designed Seattle is crafted with extreme care and attention to detail, from the traditional studding to the delicately tufted backs, this range encompasses the time honoured craft of British Craftsmanship and design.

MADE BY MERIDIAN

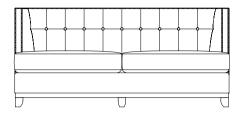
Our CNC Precision cut birch ply frames are fitted with solid timber rails on all load bearing areas, before a generous number of steel serpentine springs are attached using solid steel clips.

Only the finest quality foam grades are used to pad and shape the frame before our hand cut meticulously sewn covers are upholstered by a single upholsterer to ensure ownership pride and care can be taken on each piece.

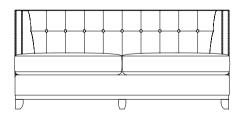
TECHNICAL INFORMATION

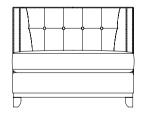
- Detachable timber plinth
- Piped reversible seat cushions
- $\cdot \ Stud \ detailing \ around \ arm \ and \ back \ border$





3 SEATER SOFA H780mm W2000mm D850mm





2 SEATER SOFA H780mm W1700mm D850mm

ARMCHAIR H780mm W950mm D850mm



HANDMADE IN BRITAIN

Meridian Upholstery Ltd, 35a Northfield Way, Aycliffe Business Park, Newton Aycliffe, Co Durham, DL5 6UF

WWW.MERIDIANUPHOLSTERY.CO.UK | 01325 319569